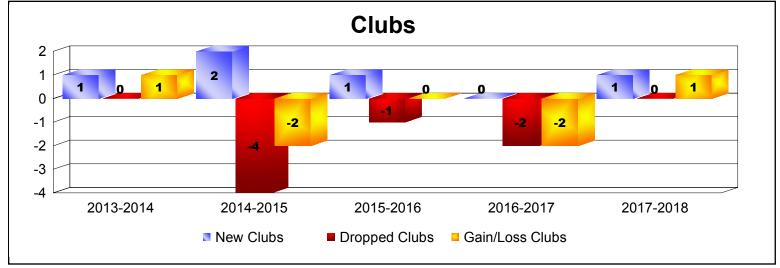
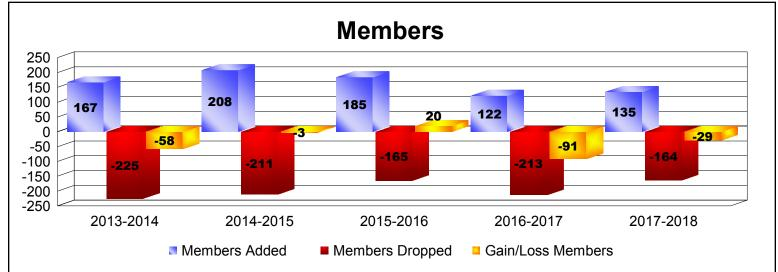
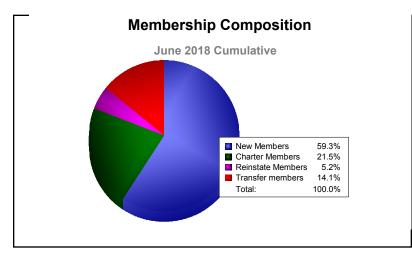
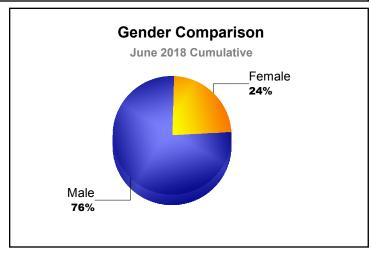
District 103IW As of June 2018 Cumulative

Year	New Clubs	Dropped Clubs	Gain/ Loss Clubs	New Members	Charter Members	Reinstate Members	Transfer Members	Total Member Added	Total Members Dropped	Gain/ Loss Members
2013-2014	1	0	1	116	20	6	25	167	-225	-58
2014-2015	2	-4	-2	134	43	5	26	208	-211	-3
2015-2016	1	-1	0	140	21	5	19	185	-165	20
2016-2017	0	-2	-2	94	0	8	20	122	-213	-91
2017-2018	1	0	1	80	29	7	19	135	-164	-29
Average	1	-1	0	113	23	6	22	163	-196	-32









MBR0065 Page 1 of 1 8/27/2018 9:22:12AM